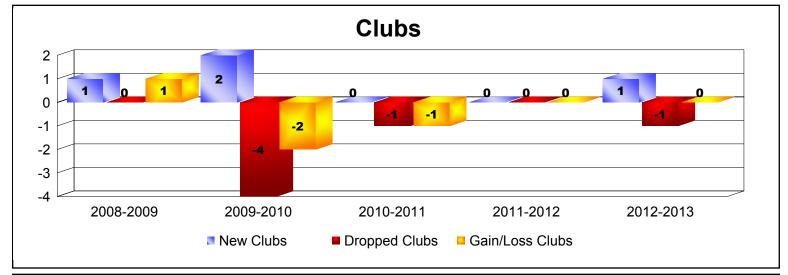
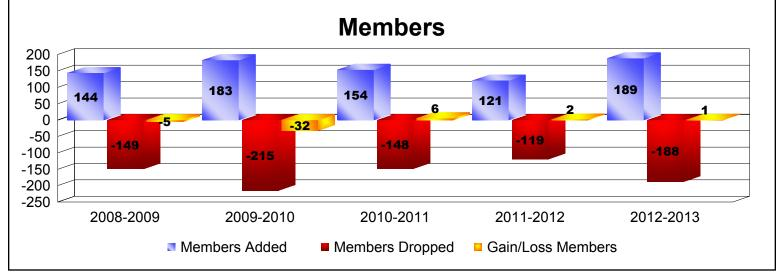
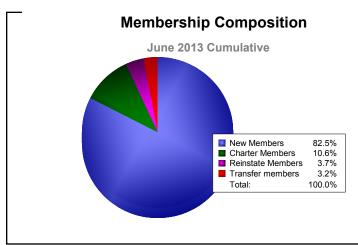
District LC 2

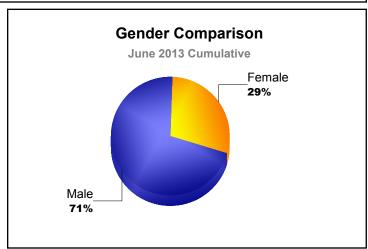
As of June 2013 Cumulative

Year	New Clubs	Dropped Clubs	Gain/ Loss Clubs	New Members	Charter Members	Reinstate Members	Transfer Members	Total Member Added	Total Members Dropped	Gain/ Loss Members
2008-2009	1	0	1	115	21	7	1	144	-149	-5
2009-2010	2	-4	-2	126	45	7	5	183	-215	-32
2010-2011	0	-1	-1	134	1	2	17	154	-148	6
2011-2012	0	0	0	114	0	1	6	121	-119	2
2012-2013	1	-1	0	156	20	7	6	189	-188	1
Average	1	-1	0	129	17	5	7	158	-164	-6









MBR0065 Page 1 of 1 9/12/2013 11:21:49AM